| Specifications | Model No. | | |
|---|--|--|--|
| 115 V, 60 Hz | MIR-154-PA | MIR-254-PA | _ |
| 220 V, 60 Hz | MIR-154-PK | MIR-254-PK | MIR-554-PK |
| 220 V—240 V, 50 Hz (CE) | MIR-154-PE | MIR-254-PE | MIR-554-PE |
| External dimensions (W x D x H)* 1 | 700 x 580 x 1018 (mm) 27.6 x 22.8 x 40.1 (inch) | 700 x 580 x 1618 (mm) 27.6 x 22.8 x 63.7 (inch) | 800 x 832 x 1810 (mm) 31.5 x 32.8 x 71.3 (inch) |
| Internal dimensions (W x D x H) | 620 x 368 x 555 (mm) 24.4 x 14.5 x 21.9 (inch) | 620 x 368 x 1088 (mm) 24.4 x 14.5 x 42.8 (inch) | 640 x 550 x 1160 (mm) 25.2 x 21.7 x 45.7 (inch) |
| Effective capacity | 123 liters (4.3 cu.ft.) | 238 liters (8.4 cu.ft.) | 406 liters (14.3 cu.ft.) |
| Exterior finish | Galvanised steel with baked-on finish | | |
| Interior finish | Stainless steel | | |
| Door | Galvanised steel with baked-on tinish triple-page glass | | Galvanised steel with baked-on finish, triple-pane glass with observation door |
| Shelves | Polyethylene coated steel wire, adjustable | | |
| | 3 | 5 | 5 |
| Insulation | Foamed-in-place rigid polyurethane | | |
| Circulation system | Forced air circulation | | |
| Compressor | Hermetic type | | |
| | Single phase, Output 150 W | Single phase, Output 250 W | Single phase, Output 250 W |
| Evaporator | Fin and tube type, forced circulation | | |
| Condenser | Wire and tube type natural air cooling system | | |
| Defrosting system | Manual / Automatic | | |
| Heater | Cord heater 141 W | Cord heater 218 W | Cord heater 322 W |
| Temperature setting indication | Digital setting with keylock, digital display | | |
| Temperature control | Microprocessor PID system (when compressor operates, ON-OFF control) | | |
| Temperature sensor | Thermistor | | |
| Automatic setting temperature alarm | When temperature deviates more than ±1.0°C to ±5.0°C, visual and audible alarm | | |
| Over temperature protection device | Visual and audible alarm | | |
| Programmed operation | 12-step repeat from 1 - 98 times or unlimited. Max. 10 programs memorized. | | |
| Temperature range | -10°C to +60°C (Ambient temperature: +5°C to +35°C, no load) | | |
| Temperature fluctuation | ±0.2 degrees at Heater PID control (SV 50°C, Ambient temperature: 20°C, no load) | | |
| | ±1.5 degrees at Compressor ON-OFF control (SV 5°C, Ambient temperature: 20°C, no load) | | |
| Temperature uniformity | ±0.5 degrees (Setting temperature 37°C, Ambient temperature 20°C, no load) | | |
| Interior lamp | 15 W x 1, Fluorescent lamp (Setting temperature -10°C to 60°C) | | |
| Net weight | 78 kg (172.0 lbs.) | 108 kg (238.1 lbs.) | 195 kg (429.9 lbs.) |
| Accessories | - | - | Key 1 set |
| | | | |

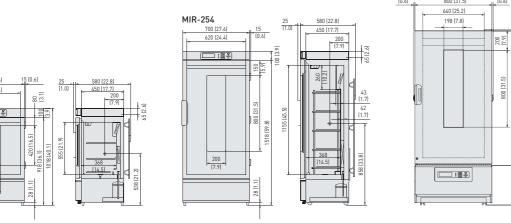
Appearance and specifications are subject to change without notice.

*1 External dimensions of main cabinet only - see dimension drawings showing handles and other external proje

- Stacking plate: MIR-S154SB-PW (for MIR-154)
- Padlock bracket: MIR-LP-PW (for MIR-154 & 254)
- Light add on kit: MIR-L15-PE, MIR-L15-PK, MIR-L15-PA
- \bullet Inner doors: MIR-55ID-PW (for MIR-554) *The chamber temperature is limited below +50 $^{\circ}$ C.
- Glass protect plate: MIR-154BP-PW (for MIR-154)/MIR-254BP-PW (for MIR-254)
- Interface board (For data acquisition system MTR-5000 users only) MTR-L03-PW or MTR-480-PW

Note: When the MIR-L15 is installed, the illumination lamps wil automatically turn off at temperatures outside the +2°C to +50°C range

Dimensions Unit : mm (inch)





Preservation (freezers, refrigerators) and Culturing (incubators)

The management of the design, development, production, sales support, and servicing of the above.

PHC Corporation, Biomedical Division

1-1-1 Sakada, Oizumi-machi, Ora-gun, Gunma 370-0596, Japan





PHC Corporation Biomedical Division is certified for: Environmental management system: IS014001

DISTRIBUTED BY:




https://www.phchd.com/global/biomedical/

PHCbi

Cooled Incubators

MIR-154/MIR-254/MIR-554





Cooled Incubators

PHCbi's MIR series incubators have been recognised as exceptional units suitable for a wide range of applications. The wide variety of temperatures and lighting patterns that are essential in biological research and environmental studies can now be accurately reproduced and controlled.







mproved Experimentation of Repetitive Operation and Operability

Programmable Operation Function with Microprocessor Control

Combining flexible Temperature (H), Light ON/OFF (L) and Time control (T), a maximum 12-step plus constant operation or max. 12-step repeating operation can be programmed according to the experimentation requirements. A program can be set to repeat for a minimum of one time to a maximum of 98 times or continuous repeat.

Program input is simple and the incubator accommodates a range of diversified experimentation requirements, proving ideal for experimentation during night time and holidays, experimentation that requires settings to be changed, microorganism culture and preservation

The new MIRs also offer the choice of timer mode, 24-hour Clock mode and Timer mode to suit user experiments. Up to 10 programs can be stored for convenient retrieval and set-up of frequently run experiments. Individual programs can be combined using the Join function. Constant operation mode without step operation is also available.

Sample program 1 24-hour Clock mode 10 steps, cycle: 31 times

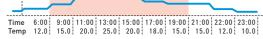
This is one cycle consisting of 10 steps, which is repeated 31 times in this program. (Max. is 98 cycles or continuous repeat) At program start, select "Clock mode" on the running mode screen.

Sample program 2 Timer mode

2 steps, cycle: Continuous repeat

This is one cycle consisting of 2 steps, which is repeated continuously in this program. (Max. is 98 cycles or continuous repeat) At program start, select "Timer mode" on the running mode screen.





Sample program 2



igh-precision Temperature **Environment**

Wide Temperature Control Range from -10°C to +60°C

With a wide temperature range from -10°C to +60°C, PHCbi Cooled Incubators allow a full range of precise experiments including environmental tests to microorganism cultures and plant germination tests.

Precise Microprocessor Temperature

PHCbi Cooled Incubators incorporate a high precision microprocessor temperature control combined with a heater PID and compressor ON-OFF system.

Intuitive Operation with New LCD Display

- Easy operability with LCD display and pop up menu
- 24-hour Clock mode and Timer mode are selectable
- Combination of multiple programs in Join
- Programmable operation start date and hour
- Operation data can be auto-recorded and graphically displayed.
- Data can be sent to PC using optional communication interface board (MTR-480)
- Chamber Light ON-OFF control

Condensation Prevention

A humidity reduction mode helps reduce inner chamber condensation that may occur during high temperature operation.

Control panel



Alarm and Security System to **Protect Sample Safety**

Prevents Medium from Dessication [MIR-154, MIR-254 only

A DC fan is designed to be aimed obliquely upward to prevent direct air flow contacting samples. This reduces medium drying by approx. 50 % in MIR-154, and by approx. 15 % in MIR-254.

Meticulous Design for Comfortable Operation

New MIRs are crafted with a comfortable rounded corner design and offer a reversible door for a choice of left- or right-hand door opening. Low vibration setting is also available depending on the sample to be cultured. (Reversible door is unavailable for MIR-554.)

Energy Savings

In addition to a microprocessor-controlled high efficient heater output and compressor ON/OFF, a renewal control program and low heat-emission inner chamber fan are newly adopted incorporated to allow high energy saving operation over a wider range of ambient environments.

Automatic Defrosting

To combat annoying frost during low temperature operation, new MIRs provide an automatic defrost function that operates automatically at a specified time every day. Manual defrosting is also selectable.

Light Timer Control

On-Off programmed timer control for standard equipped fluorescent light (15W x 1pc) is available. Optional light addition kit (MIR-L15) can add three more fluorescent lights into the chamber ceiling, giving approx. 3000 lux at 30 cm below from the light sources.

Environmentally Conscious

Microprocessor controlled optimum control results in high energy savings and a HCFCfree foamed-in-place rigid polyurethane insulator also helps save energy.

Automatic Setting Temperature Alarm

When the chamber temperature deviates more than $\pm 1^{\circ}$ C to $\pm 5^{\circ}$ C, all digits of the digital indicator flash. 15 minutes (default) later a buzzer will sound. This system also automatically allows programmed operation or setting value changes.

Independent Over-Temperature **Protection Device**

This incubator incorporates an excessive temperature prevention circuit that protects experimentation materials in the rare event that a temperature abnormality does occur. This system turns off the heater and chamber fan motor when too high a temperature is detected, and turns off the compressor when too low a temperature is

Programmed Memory Backup Mechanism

Should the power source be interrupted due to power failure or other event, programmed data remains stored in memory. When the power source is restored, operation can be continued according to the predetermined program.

Automatic Return Buzzer Switch

After an abnormality occurs, the alarm automatically switches to the ON mode, even if the operator forgets to return the alarm buzzer to the ON mode, thus ensuring safe and secure operation.

Tamper Proof

A key lock function is provided so that settings may not be changed unintentionally.

Self Diagnostic Function

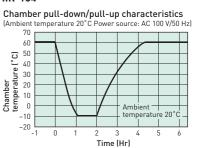
Should a malfunction occur, the location of the malfunction can be digitally indicated, allowing quick operator response.

Data acquisition system

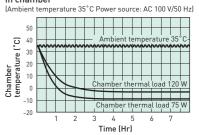
Data acquisition software enables remote monitoring of cooled incubators.

Performance Data



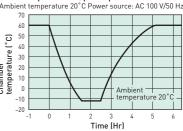


Pull-down characteristics for thermal load in chamber

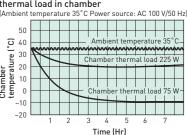


MIR-254



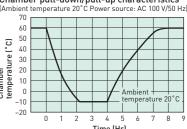


Temperature pull-down characteristics for thermal load in chamber

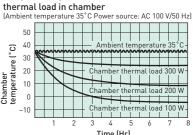


MIR-554

Chamber pull-down/pull-up characteristics (Ambient temperature 20°C Power source: AC 100 V/50 Hz)



Temperature pull-down characteristics for



*The data shown above are taken with the fluorescent lamp off

naracteristics may vary depending on the product or operating conditions